Edge Acceleration of Computer Vision and Deep Learning Algorithms using OpenCL

Bakshree Mishra Intel Corporation Bangalore, India bakshree.mishra@intel.com Dipam Chakraborty Intel Corporation Bangalore, India dipam.chakraborty@intel.com Srajudheen Makkadayil Intel Corporation Bangalore, India srajudheen.makkadayil@intel.com

Saurabh D. Patil Intel Corporation Bangalore, India saurabhdpatil@gmail.com

Abstract— Machine vision using CNN is a key application in Industrial automation environment, enabling real time as well as offline analytics. A lot of processing is required in real time, and in high speed environment variable latency of data transfer makes a cloud solution unreliable. There is a need for application specific hardware acceleration to process CNNs and traditional computer vision algorithms. Cost and time-tomarket are critical factors in the fast moving Industrial automation segment which makes RTL based custom hardware accelerators infeasible. This work proposes a low-cost, scalable, compute-at-the-edge solution using FPGA.

Keywords—CNN, OpenCL, Computer Vision, Machine Learning, Industrial Automation, FPGA, OCR, Hardware Acceleration

I. INTRODUCTION

Computer vision and machine learning enable industrial environments to become more intelligent and enable more analytics in real time. The industrial environment is very fast moving, and the large number of cameras deployed generate a huge amount of data to be processed. This data enables online as well as offline analytics. Factors such as variable latency of data transfer and data privacy make a cloud solution for such analytics unfavorable. The high speed industrial environment thus calls for application-specific compute-atthe-edge hardware accelerators to process the sensor data using, for example, computer vision algorithms.

A custom hardware accelerator has challenges of its own, including cost of the hardware, as well as time-to-market for the acceleration solution [1][2]. Field Programmable Gate Arrays (FPGAs) have proven to be reliable accelerators for rapidly changing industries. OpenCL, which is an open source high level synthesis (HLS) framework has further helped in reducing the time-to-market of FPGA solutions for target acceleration.

This paper addresses the critical factors mentioned above for acceleration of Computer Vision based applications, especially for industrial environments. In this paper, we propose a solution methodology for hardware acceleration of Convolutional Neural Networks (CNNs) based on a combination of a Cyclone V FPGA and an Intel Atom Processor. This methodology can be also implemented to accelerate traditional Computer Vision algorithms. Convolutional neural networks are a class of machine learning algorithms which work on multiple layers of image convolutions. This can be thought of as a cascade of feature maps from low level features, e.g directional edges, colors, to higher level features, e.g complex curvatures or partial regions of objects. There can various types of layers used in CNN, in this work we deal with the following:

Bhaskar Nallani

Intel Corporation*

Bangalore, India

bhaskar_nallani@yahoo.com

- Convolutional layers An NxN convolution mask that operates on the images from the input or the previous layer. Each layer has many such feature masks.
- Pooling Layers These are used to reduce the dimension of the images by selecting the max or average over a fixed region.
- Fully connected layers This layers are a linear transformation of the input by a matrix multiplication.
- Activation functions These add nonlinearity in between layers, essential for any deep neural network's operation.

CNNs are popular in deep learning based image analytics and are our target for acceleration in this paper.

Field Programmable Gate Arrays (FPGA) are reprogrammable integrated circuits that can replicate hardware logic by making connections between arrays of logic gates, they also include specialized hardware that are commonly used, as well as Block RAMs (BRAM) which act like system memory. Essentially any specialized digital logic can be implemented on this to give faster throughput than a general purpose processor. Hence they provide a good trade-off between in performance, power consumption and cost between general purpose processors and application specific integrated circuits. This makes them the ideal choice for many specialized applications such as in this paper.

The structure of the rest of the paper is as follows. Section II describes related work with FPGA based CNN acceleration, Section III explains the problem statement. Section IV gives the system overview for the acceleration. Section V and VI describe the methodology used to accelerate traditional computer vision and deep learning algorithms using OpenCL. We present our results and performance analysis in Section VII, and summarize our work in section VIII.

^{*}This work was carried out as part of project work at Intel.

II. RELATED WORK

There are existing solutions for accelerating computer vision algorithms and deep learning networks on FPGA. Wang et al.[3] propose PipeCNN, an OpenCL based acceleration solution for CNNs that supports multiple FPGAs. However their architecture being generic, may not fit all applications in an optimal manner. We found this to be the case with our network. More about this is explained in Sections VII. Intel OpenVINO [4] is a cross platform neural network inference library that allows users to accelerate their inference on heterogeneous platforms including FPGAs. However the library currently supports larger FPGAs. Our target platform is a Cyclone V FPGA, which is low cost, low power, and is best suited for our application.

Chen et al.[5] propose the roofline method, a widely used analytical method to check the memory bandwidth and compute resources needed on a FPGA particularly for CNN architectures. Meloni et al.[6] go beyond the roofline limit to make maximal usage of the FPGA and CPU combination. Our method is reminiscent of this, as we shall see with our fully pipelined method described in Section IV. Bing et al.[7] propose an alternate method to reduce the computational load by implementing depthwise separable convolutions.

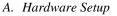
III. PROBLEM STATEMENT

The target environment is an industrial setup having labels with printed text moving on a high speed conveyor belt equipped with an overhead camera. The objective is to run real time computer vision algorithms supporting high camera frame-rate. The specific use case in this paper is running Optical Character Recognition on the labels. The solution should meet the following criteria:

- Complete self-sufficiency of the solution
- · Low cost solution for compute-on-edge industrial solution
- Maximal usage of CPU and FPGA at all times
- Reusable architecture for traditional Computer Vision operations as well as CNNs
- Reduced engineering efforts and faster time to market by using OpenCL
- RTL level maximal efficiency and performance extracted from OpenCL implementation

IV. SYSTEM OVERVIEW

The target use case is a Machine Vision application to recognize printed labels on a fast-moving conveyor belt and uses CNN to carry out Optical Character Recognition as in Fig. 1.



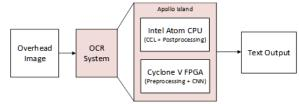


Fig. 1 Industrial Setup for fast OCR

The Apollo Island platform consists of Apollo Lake which is a Dual Core Intel Atom processor, a Cyclone V FPGA connected to the processor by a PCIe link, and a DDR3 memory. A 5 Megapixel CMOS camera is connected to the FPGA via LVDS interface. The conveyer belt is mounted with an Apollo Island based camera (consisting of Intel Atom and Cyclone V FPGA connected to a 5MP CMOS camera) to read and process printed labels.

B. CNN based Algorithm

Convolutional Neural Networks (CNN) are a class of machine learning algorithms which have recently performed very well in image classification and are very widely used for machine vision. In OCR, the input is an image and the output is a choice among a set of characters that are to be recognized.

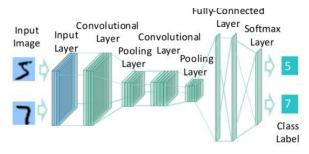


Fig. 2 CNN topology for OCR

Fig. 2 shows the topology for the network to perform OCR in this work. The network topology consists of two convolution and pooling layers followed by two fully connected layers, with mask size 3x3 for convolutions. The classification in the final layer in the CNN network gives the character being recognized. The character obtained from all segmented images are then arranged together to result in the text in the image.

The stages of the algorithm are as in Fig. 3. The camera on board the Apollo Island takes the overhead image of the label, the FPGA then preprocesses the image and passes it to the

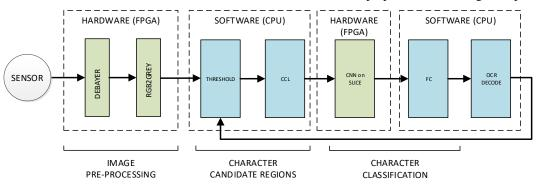


Fig. 3 Pipeline for OCR Accleration

CPU, where connected component labelling is used to get image regions with individual characters, which are then recognized by the CNN on the FPGA, and finally the postprocessing is done on the CPU to give the text output.

The FPGA pre-processes the raw image data from the sensor. The CMOS camera sensor provides raw bayer image data. The FPGA implements debayering logic to convert the raw image to RGB format. The image is then processed by RGB2Grayscale block to generate gray scale image which is passed to the CPU.

The candidate regions containing characters are generated by the Connected Component Labeling (CCL) block which is used to detect connected regions in binary images. The grayscale image is thresholded and CCL localizes and extract candidate character regions in the image. These candidate regions are then passed to the CNN sequentially.

C. Computation Analysis

As seen in the compute calculation in Table IV-1, the convolution operations are most compute intensive in CNN. In this paper we present an OpenCL based solution to accelerate CNN by creating custom hardware architecture to compute the convolution operations. The implementation is modular and scalable, and can be modified to suit any CNN topology.

Layer	Nodes	Input Size	Compute
Convolution Layer 1	16	16x16	36864
Pooling Layer 1	16	16x16	4096
Convolution Layer 2	64	8x8x16	589824
Pooling Layer 2	64	8x8x16	65536
Fully Connected Layer 1	128	4x4x64	131072
Fully Connected Layer 2	256	128	32768

TABLE I. CNN PER LAYER COMPUTE

The solution uses the dual core CPU and FPGA in a fully pipelined manner. The CPU uses two threads, one to compute the CCL, which takes the maximum amount of time, and another thread to post-process the CNN outputs and fetch new images from the FPGA. The CNN computation offload on FPGA runs parallel to these software threads. This pipelined implementation is explained in SECTION V. This architecture ensures extraction of maximum resource utilization on Apollo Island platform

V. RASTER SCAN ARCHITECTURE FOR COMPUTER VISION ACCELERATION

Convolution operations, and other spatial domain filtering, require non-contiguous memory accesses, which uses high memory bandwidth. Traditional computer vision operations such as sobel, erosion, dilation share similar memory access characteristics with convolutional operation. The operations generally consist of convoluting or multiplying a mask/filter with a sub-region of an image called a sliding window. The sliding window keeps moving, allowing the operation to be replicated across the image. The proposed hardware architecture reads and processes an image in raster scan order. Processing image slices as a 1D data stream enables bypassing the memory fetch overhead. By using shift registers to store a maximum of N-1 rows and N pixels at a time, where N is the size of the convolution. The nodes are connected in a pipelined fashion so that each node receives an input pixel and generates an output pixel every clock cycle.

This architecture is scalable to the size of the filter being utilized as well as stride, and can be utilized to accelerate both traditional as well as deep learning based computer vision.

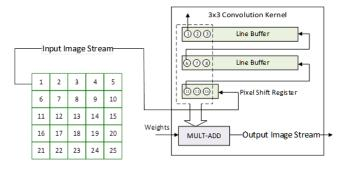


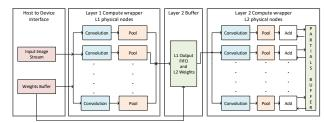
Figure 4 Raster Scan Architecture

To further improve the performance, we leverage a special feature of Altera FPGAs allows the use of M10k block rams as shift registers. This dramatically enhances the resource usage in this architecture. In the Apollo Island platform, the sensor is directly connected to the FPGA, hence this architecture allows processing before the sensor even outputs the entire image, which demonstrates maximal efficiency of this architecture.

The input image size for Layer 1 in the CNN network for OCR is 16x16, and convolution kernel size is 3x3. The convolution kernel thus needs to buffer 2 rows of image data and 3 extra pixels and start processing the convolution. The raster scan architecture ensures that one pixel is processed every clock cycle.

VI. CNN ACCELERATOR HARDWARE ARCHITECTURE

Fig. 5 shows the hardware architecture for accelerating the convolution layers of the CNN network. The input image, as well as the intermediate outputs, are accessed in a raster scan order, as described in section 3.1. The convolution nodes of the CNN topology in depicted in Fig. 4 are implemented on the FPGA. They receive image slices with characters and process them across multiple layers and send the result to the CPU to compute the fully connected layers and perform the post processing for OCR.



• Figure 5 High Level Hardware Architecture for CNN Acceleration

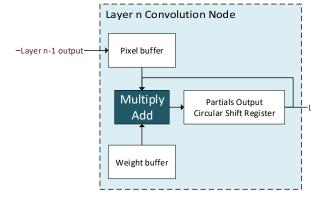
• The convolution operation is a dot product of two vectors. OpenCL naively uses more DSPs than required for the multiplication operation, hence a small custom RTL block is instantiated to optimize the DSP usage. The pooling operation is an averaging of 2x2 image slices.

• Owing to limited resources available on the FPGA, the physical nodes are distributed among Layer 1 and Layer 2 to balance the computational load between the layers. A weight buffer, for storing all the network's weights, is used to reduce the CPU DDR overhead of loading many weights every cycle. A unique methodology is introduced to compute partial results of the Layer 2 convolutions, as all outputs from Layer 1 are not available to Layer 2 at the same time. The non-linear activation function is the ReLU operation.

A. Compute Balancing and Partials Computation

The CNN accelerator leverages a key compute balancing strategy to maximize the active usage of hardware resources. The number of nodes for different layers of CNN that are physically instantiated in hardware is determined by the number of computes as in Table 1 as well as available resources on FPGA. The nodes of a layer get processed iteratively by the instantiated physical nodes, or kernels. Two layers are connected together by a FIFO which stores the data generated by the previous layer and is accessed iteratively by the nodes of the subsequent layer. The raster scan order is maintained in the FIFO across the different outputs, or feature maps, from the nodes of the previous layer.

A compute balanced hardware consuming maximum DSPs and that is active without being idle in any clock cycle is achieved by a unique Partials Computation methodology. All nodes in one layer need to generate output feature maps for the next layer to start processing. This creates stalls and affects the performance of the FPGA. To address this issue, an architectural scheme is presented that enables a layer to start processing with minimal data from the previous layer by computing partials. This modification has been critical in maximizing the resource activity on the FPGA and



• Figure 6 High Level Partial Compute Block

The computations of Layer 2 require outputs from all nodes of Layer 1. We alleviate this problem by using the fact that the output of Layer 2 can be computed as the sum of convolutions over each individual node of Layer 1. We call the results of these individual convolutions as the partials of Layer 2, these are stored in the Partials Buffer, which is a circular shift register. As the outputs from Layer 1 are computed, the partials are updated as shown in Fig. 7, until all the nodes are completed. This unique architecture allows continuous convolutions without any stalls and allows the hardware to operate with maximum performance.

B. Weights Buffering on FPGA

CNN is a high bandwidth application which operates on huge amount of data as weights, inputs and intermediate as well as final outputs. Weights of the neural network, especially for Layer 2, need to be continuously updated as the convolutional kernels iterate many times over all the nodes. This creates a bottleneck in the memory bandwidth and slows down the input image streaming pipeline from the CPU. Hence, all the weights of the network are stored on board the FPGA in M10k blocks. This frees up the input and output streams and also saves CPU overhead of indexing different weight fetch requests.

VII. RESULTS AND PERFORMANCE ANALYSIS

The CNN accelerator presented in this work has been developed using OpenCL and has been optimized to meet RTL level performance. The resource area usage is as in Table II. The different blocks present on the FPGA that we report the numbers are:

ALMS - Adaptive Logic Modules – These are essentially general purpose digital logic modules.

DSPs – Digital Signal Processors – These have optimized hardware for Floating point operations.

M10k – The atomic unit of system memory on the FPGA, equal to 10 kB of memory.

TABLE II. RESOURCE UTILIZATION ON CYCLONE V FPGA

Resource	Percentage Used	
ALM	88	
DSP	76	
M10K	44	

We had tested the resource usage of PipeCNN on our optimized architecture, however it was unable to fit in the FPGA and ALM usage reported by the fitter was 116%. It also used 5 DSP cores per 3x3 convolutional kernel whereas our implementation uses only 4 without any loss of accuracy.

Table III provides profiling data for the software as well as for the hardware accelerated flow for OCR. The Cyclone V hardware operates on a frequency of 132MHz, and the end to end application processes 220 characters in 33ms.

Layer n output TABLE III. PROFILING DATA FOR SOFTWARE AND HARDWARE ACCELERATED FLOWS FOR OCR

Threaded Operations	CPU (ms)	FPGA (ms)
IO Channel (FPGA)	-	8.3
CCL+ Threshold	25	-
CNN-Conv (FPGA)	200	8
CNN - FC	15	-

The hardware achieves 25x performance over convolution layers. The software flow could originally compute OCR at 4 FPS and the CNN accelerator boosts the end-to-end performance by 7.5X by running at 30FPS.

The state of the art OCR implementations recognize 20 words in 350ms and 100 words in 500ms. Taking that average number of characters in a word is 4.84, the time to recognize a single character takes at least 1.033ms. The implemented architecture on the other hand takes 0.15ms to recognize a character and demonstrates 6.8x better performance.

The impact of automation is immense and deeply affects all kind of industries. Modern industry is extremely cost sensitive and looking for low cost solutions without compromising on speed of processing. Fast TTM and flexibility to change or fine tune requirements is very critical.

VIII. SUMMARY

This work presents a unique architecture to accelerate Convolutional Neural Networks and spatial domain computer vision operations in general. This was implemented using OpenCL on Intel Apollo Island Platform, which is a low cost FPGA solution. OCR is an effective way decode a specific part number, date of manufacturing, date of expiry etc. in a fast moving conveyor belt and is a key machine vision application in industrial environment.

ACKNOWLEDGMENT

We would like to thank our colleagues in Intel Bangalore and Intel Penang who supported this activity.

REFERENCES

- [1] Abdelouahab, Kamel, et al. "Accelerating CNN inference on FPGAs: A Survey." arXiv preprint arXiv:1806.01683 (2018).
- [2] Zhao, Wenlai, et al. "F-CNN: An FPGA-based framework for training convolutional neural networks." 2016 IEEE 27th International Conference on Application-specific Systems, Architectures and Processors (ASAP). IEEE, 2016.
- [3] D. Wang, K. Xu and D. Jiang, "PipeCNN: An OpenCL-based opensource FPGA accelerator for convolution neural networks," 2017 International Conference on Field Programmable Technology (ICFPT), Melbourne, VIC, 2017, pp. 279-282.
- [4] OpenVINO Open Visual Inference and Neural Network Optimization Toolkit, Intel Corporation, https://software.intel.com/enus/openvinotoolkit.
- [5] Zhang, Chen, et al. "Optimizing fpga-based accelerator design for deep convolutional neural networks." Proceedings of the 2015 ACM/SIGDA International Symposium on Field-Programmable Gate Arrays. ACM, 2015.
- [6] Meloni, Paolo, et al. "Curbing the roofline: a scalable and flexible architecture for CNNs on FPGA." Proceedings of the ACM International Conference on Computing Frontiers. ACM, 2016.
- [7] Liu, B.; Zou, D.; Feng, L.; Feng, S.; Fu, P.; Li, J. An FPGA-Based CNN Accelerator Integrating Depthwise Separable Convolution. Electronics 2019, 8, 281.